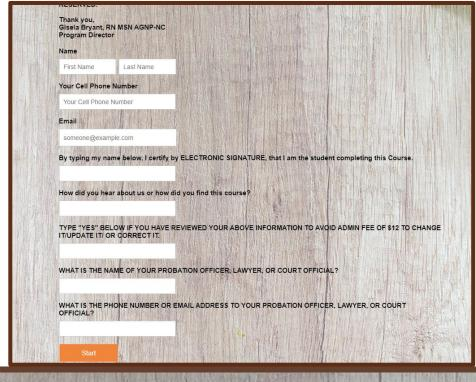
How to Do this Course/How to Save My Progress...

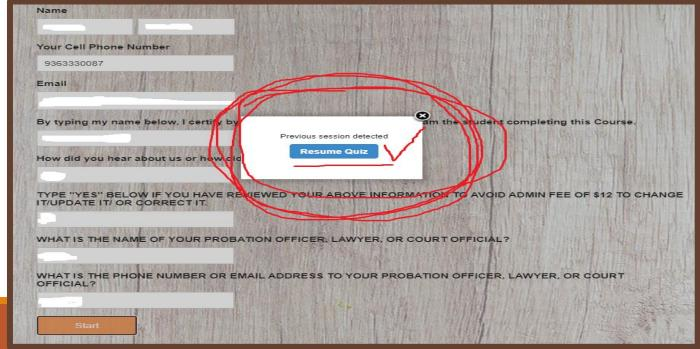
WELCOME TO YOUR AIC COURSE!



After Paying for your course...

- 1. LOG INTO YOUR COURSE FROM YOUR EMAIL.
- This is the only way to log into your course.
- ❖ This email was sent to you (to the email you provided at registration) after successfully paying for your course.
- 2. Click on the link given.
- 3. Fill-out the login page (required by the courts) and put your password (found in your email) to enter or to resume your course.
- 4. Begin or resume your course.

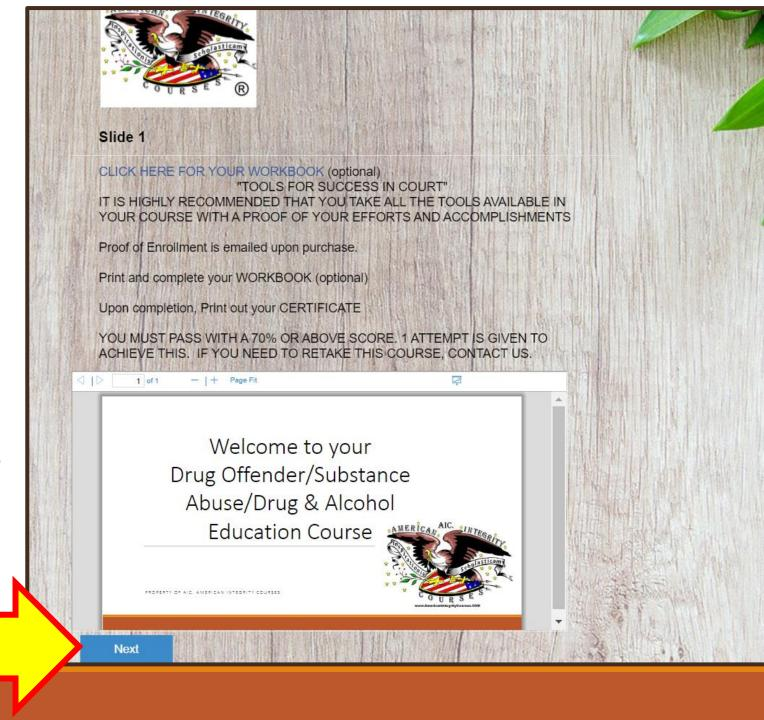




Once inside your course...


1. BE SURE TO READ
THE ENTIRE PAGE
BEFORE YOU CLICK
ON THE "NEXT"
BUTTON!

2. ONCE YOU CLICK THE "NEXT BUTTON"
YOU CAN'T GO BACK!



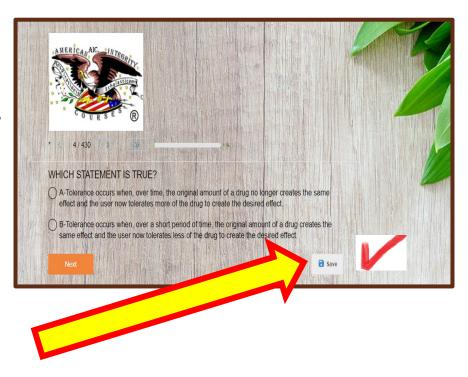
Once inside your course...

- 1. Course Content: Read EVERYTHING!
- 2. Exam Questions:
- a) Be sure to think about your answer before clicking the "Next" button as you cannot go back and change your answer!
- b) Answer all exam questions!3. Notice the "Save" button where you
- have an exam question. You may save your progress here for safe keeping, but know there is an Autosave feature that will automatically save your progress.



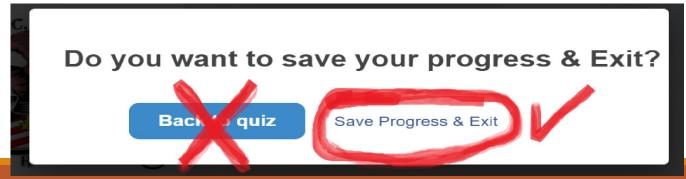
HOW TO SAVE MY PROGRESS MANUALLY

 Select the "save" button found only at exam questions.



2. Then select the "Save Progress & Exit" button.

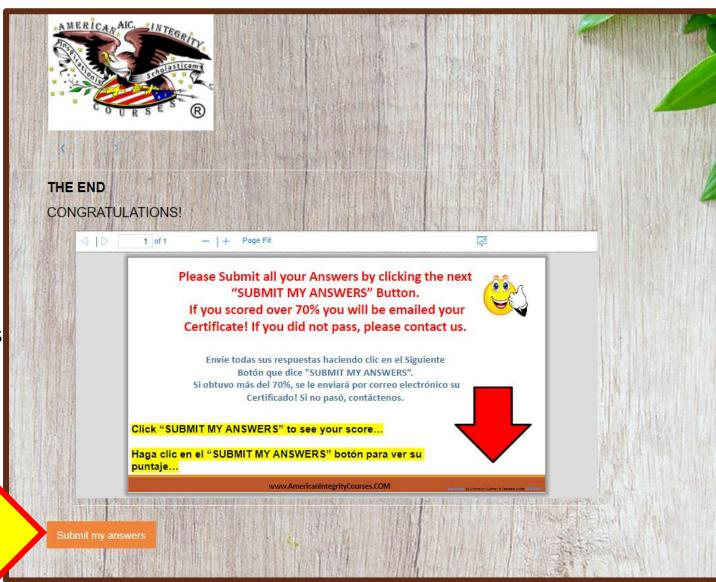
*DO NOT SELECT THE "BACK TO QUIZ" BUTTON! This will not save your progress!





At the end of your course...

- 1. Be sure to click the <u>"Submit my Answers"</u>
 Button found below.
- 2. Scores with 70% and above will produce a Certificate which is immediately sent to your email.
- 3. All questions must be answered to compute a final Score.
- 4. If you failed the course, please contact us at #936-333-0087 during office hours Or email us at aic.americancourses@gmail.com
- *See **Admin Fee** rules for more details on how to pay For another try at this course!



READY! START! YOU CAN DO THIS! BEST OF LUCK!

